CARLI

ALMA ANALYTICS FOR E-RESOURCES PART II FEBRUARY 16, 2023



2022-2023 ERMC

- Elizabeth Hollendonner Elizabeth Nelson \bullet
- Andrea Imre
- Sarah Kurpiel

- Elaine Fetyko Page •
- Sara Rizzo

- Megan Ruenz
- Lisa Wallis
- Craig Whetten

Today's Agenda or Topics

- Introductions
- How to copy and customize shared reports for presenting your library's data
 - Andrea Imre
- Creating Original COUNTER Reports in Alma Analytics
 - Lisa Wallis
- Working with non-COUNTER reports in Alma
 - Megan Ruenz

Why this topic?

Builds on the work started last year by the E-Resources Management Task Force

- <u>Two Libraries using Alma Analytics for IPEDS and ACRL Reporting</u> <u>Data</u> (presented February 18, 2022)
- <u>Setting Up and Using SUSHI in Alma</u> (presented April 14, 2022)

CARLI E-Resources Usage Stats Survey (12/22 - 1/23)

- More shared Analytics reports
- Using Analytics
- Understanding COUNTER



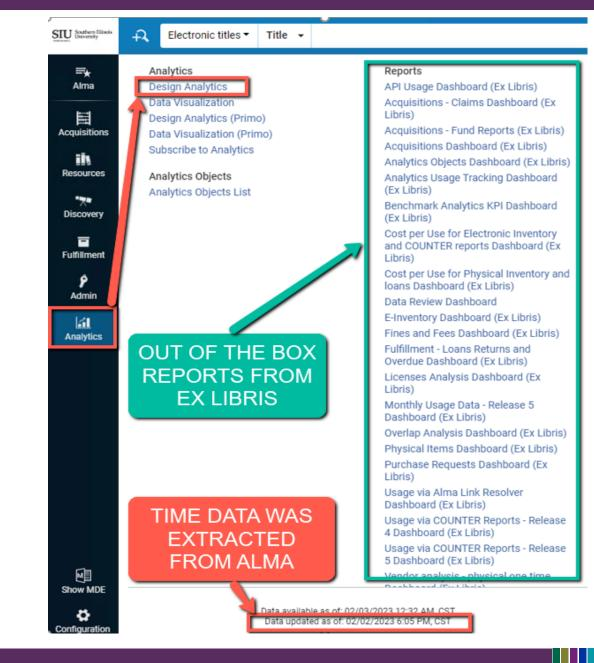
HOW TO COPY AND CUSTOMIZE SHARED REPORTS FOR PRESENTING YOUR LIBRARY'S DATA

Andrea Imre

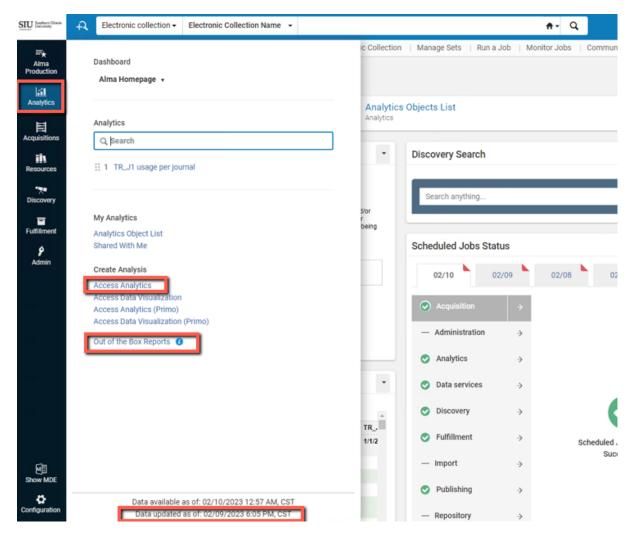
- Basics
- Alma Analytics Navigation and Folder Structure
- How to locate a report in shared folders? Browsing and searching
- How to copy a shared report?
- How to edit a shared report?
- How to share a report?

BASICS

- Must have Alma Design Analytics Role to view, edit, save reports or Analytics Administrator Role to also manage Analytics objects
- Alma -> Analytics -> Analytics -> Design Analytics-> Catalog
- In Analytics, data is not the most current Alma data – check the Data Updated timestamp
- Out of the Box reports by Ex Libris are also available in Design Analytics at /Shared Folders/Alma



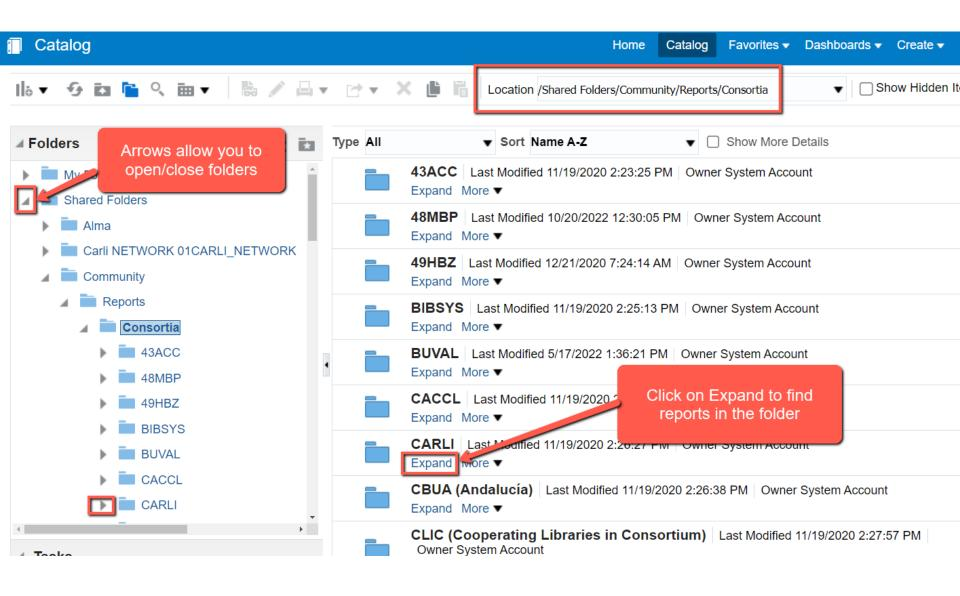
- Interface change check video at <u>https://www.youtube.com</u> /watch?v=sfKZ2Idd-zA
- Currently new UI is optional but by August 2023 the old UI will be retired
- New UI doesn't impact Analytics report creation



ALMA \rightarrow ANALYTICS \rightarrow ANALYTICS \rightarrow DESIGN ANALYTICS \rightarrow CATALOG

- Avoid using your browser's back button
- Use the **Catalog** button in top navigation bar whenever you get lost within Analytics

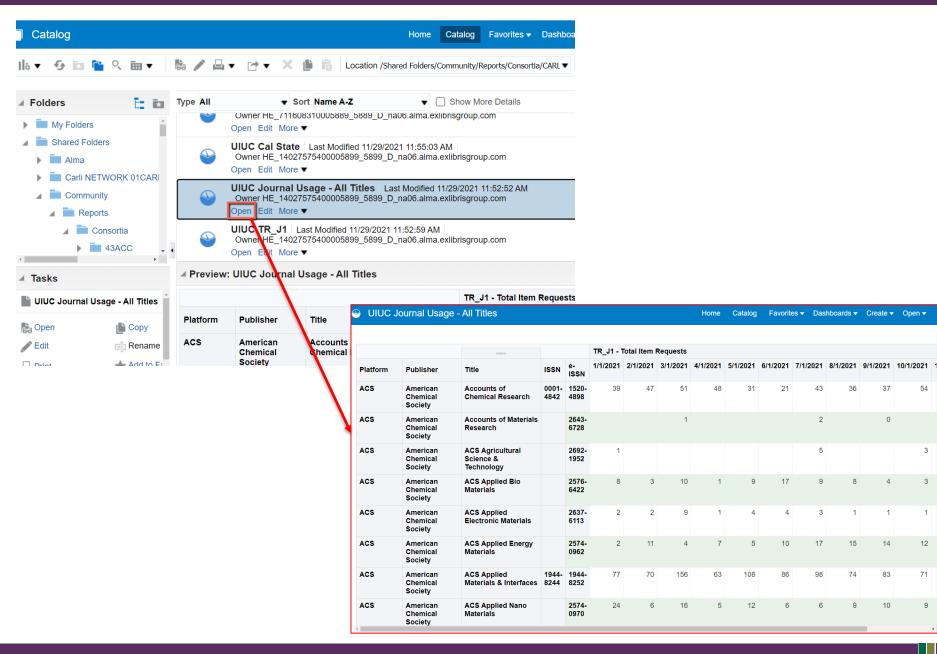
🗍 Catalog			Home Catalog Favorites - Dashboards - Create -
llə + 윤 🖬 🚡 < 面	Find Folder under Loca		Location /Shared Folders
J Folders	E: Ra	Type All	▼ Sort Name A-Z ▼ □ Show More Details
My Folders			Alma Last Modified 6/21/2016 1:09:59 PM Owner BI Administrator Role Expand More
			Carli NETWORK 01CARLI_NETWORK Last Modified 11/2/2020 6:09:29 AM Owner exlobi Expand More ▼
Click on folder nar subfolders/re	ports		Community Last Modified 11/2/2020 6:09:30 AM Owner exlobi
displayed on th	ie right		Leganto Last Modified 4/17/2019 6:06:03 AM Owner BI Administrator Role Expand More ▼
		: 🖿	Rapido Last Modified 9/13/2021 8:30:13 AM Owner exlobi Expand More
⊿ Tasks			Southern Illinois University Carbondale (SIC) —Carbondale, IL 01CARLI_SIC Last Modified 11/2/2020 6:09:33 AM Owner exlobi
Shared Folders	i i		Expand More



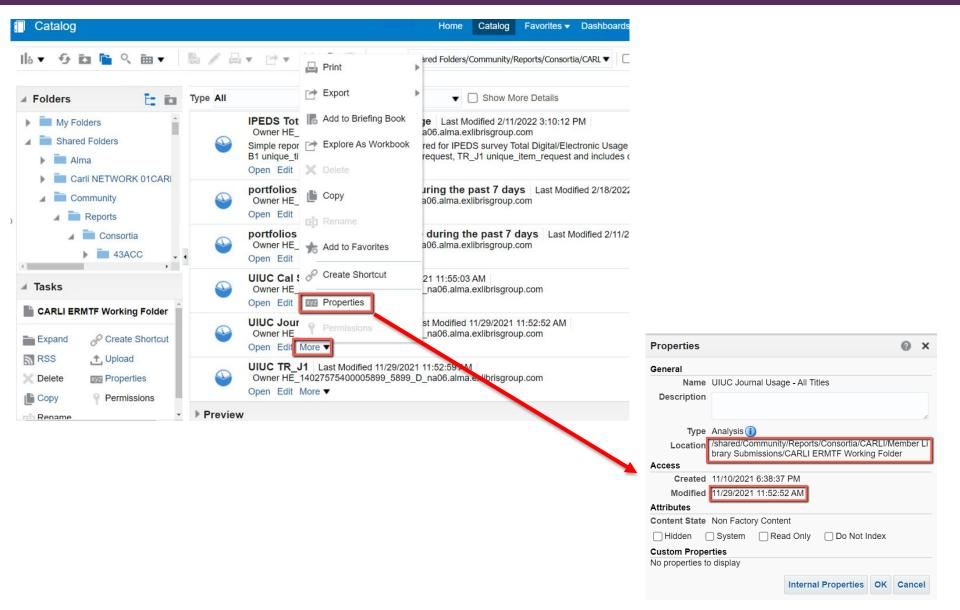
PREVIEWING REPORT RESULTS (SCROLLING REQUIRED)

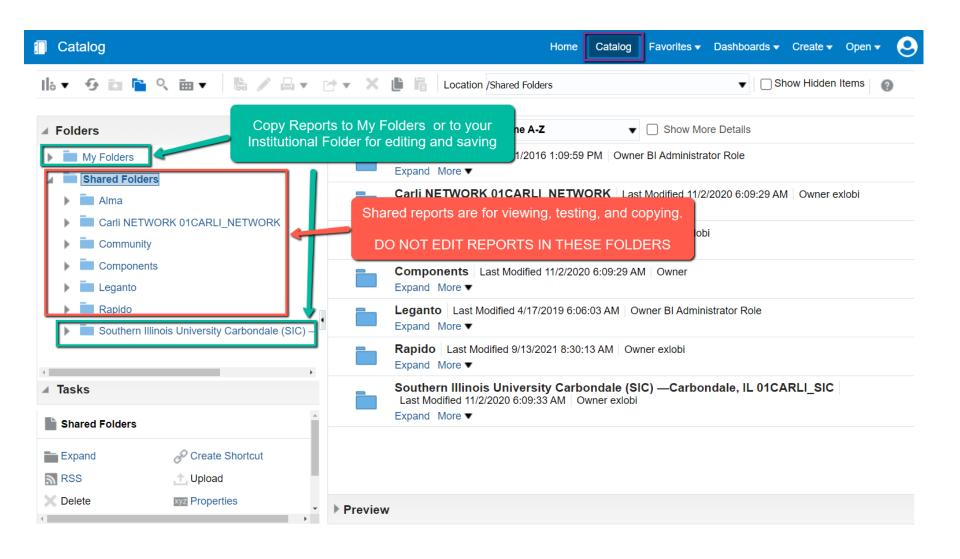
Catalog					Home	Catalog	Favorite	es 🔻 Das	hboards -	Create 🗸	Open 🗸	
lio▼ 50 🖆 < ⊞▼	la 🖊 🛱	• r≥• ×	Location /Sha	red Folder	s/Comm	unity/Repor	ts/Consortia	/CARLI/Men	n▼□S	how Hidde	n Items	0
🖌 Folders	Type All		Sort Name A-Z		0	ow More D						
My Folders		Owner HE_7116 Open Edit More	anged to not available 608310005889_5889_D_na e ▼	auring a06.alma.	tne pa exlibriso	st / days proup.com	Last Mo	alfied 2/11	2022 3:09	30 PM		
Alma Carli NETWORK 01CARI	•		e Last Modified 11/29/202 27575400005899_5899_D_ e ▼			isgroup.co	m					
 Community Reports 	•	UIUC Journal Owner HE_1402 Open Edit Mor	Usage - All Titles Las 27575400005899_5899_D_ e ▼	st Modifie _na06.aln	d 11/29/ na.exlibr	2021 11:52 isgroup.co	2:52 AM m					
 Consortia 43ACC 48MBP 			Last Modified 11/29/2021 1 27575400005899_5899_D_ e ▼			isgroup.co	m					
✓ Tasks	Preview	: UIUC Journal	l Usage - All Titles									
UIUC Journal Usage - All Titles						TR_J1 - 1	lotal Item I	Requests				
Open Copy	Platform	Publisher	Title	ISSN	e- ISSN	1/1/2021	2/1/2021	3/1/2021	4/1/2021	5/1/2021	6/1/2021	7/1/:
✓ Edit Eli Rename	ACS	American Chemical Society	Accounts of Chemical Research	0001- 4842	1520- 4898	39	47	51	48	31	21	
Print Add to Fa Export Create S	ACS	American Chemical Society	Accounts of Materials Research	5	2643- 6728			1				

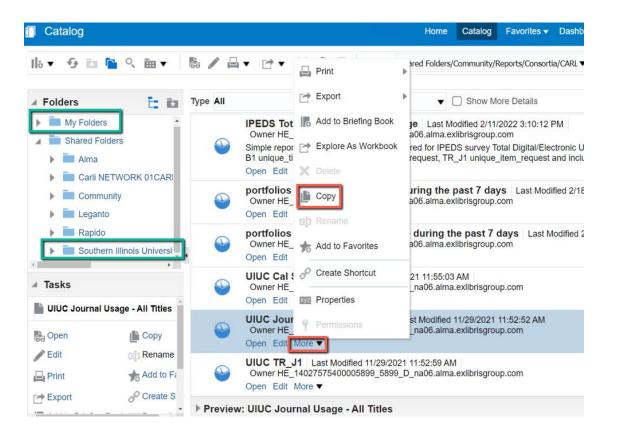
OPEN TO VIEW RESULTS IN FULL SCREEN



CLICK MORE TO VIEW REPORT PROPERTIES







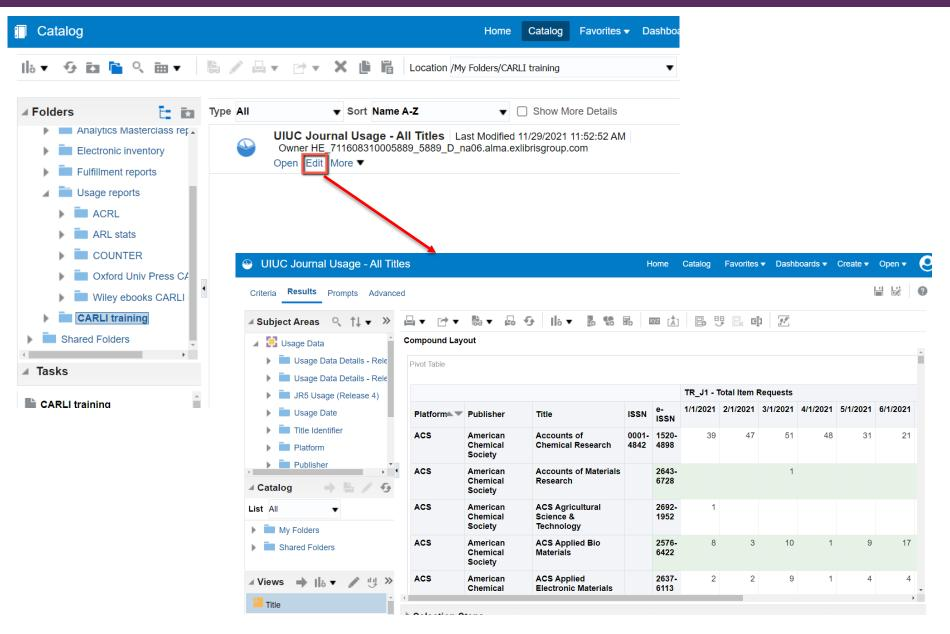
- More -> Copy -> Navigate to a folder either within My Folders or your institution's folders to save the report
- May need to close/open several folders by clicking on grey triangles

CREATING A NEW FOLDER

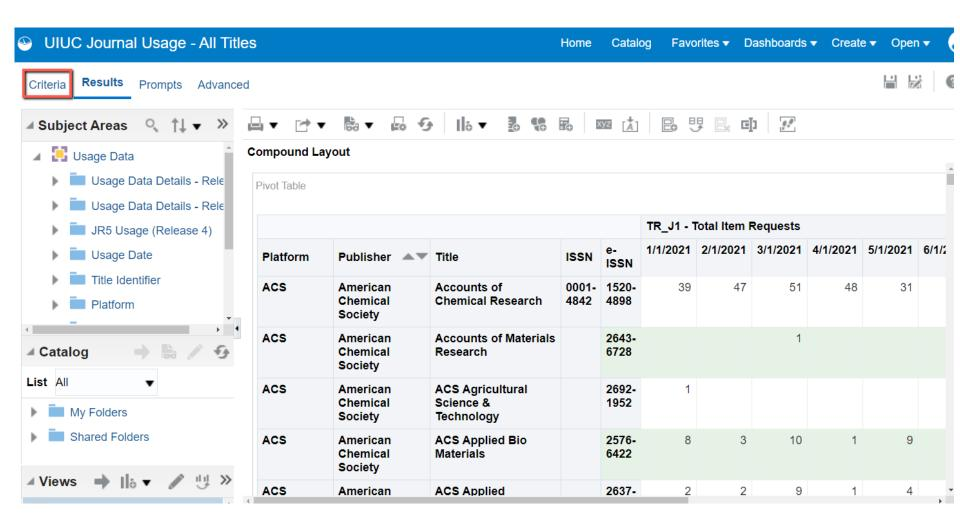
Catalog		Home Catalog Favorites
Can add a	a new folde icon on toj	p left
Analysis and Interactive Reporting	Type All	▼ Sort Name A-Z ▼ □ Show More Details
Analysis		Acquisition/ funding reports Last Modified 11/2/2021 3:33:49 PM Owner HE_711608310005889_5889_D_na06.alma.exlibrisgroup.com Expand More ▼
 Dashboard Filter 		Analytics Masterclass reports Last Modified 11/2/2021 3:30:28 PM Owner HE_711608310005889_5889_D_na06.alma.exlibrisgroup.com Expand More ▼
Dashboard PromptCondition		Electronic inventory Last Modified 11/2/2021 3:33:04 PM Owner HE_711608310005889_5889_D_na06.alma.exlibrisgroup.com Expand More ▼
Published Reporting	•	Fulfillment reports Last Modified 11/2/2021 3:32:29 PM Owner HE_711608310005889_5889_D_na06.alma.exlibrisgroup.com Expand More ▼
Report Job		My Dashboard Last Modified 11/9/2020 3:22:00 PM Owner HE_711608310005889_5889_D_na06.alma.exlibrisgroup.com Expand Open Edit More ▼
Style Template		Usage reports Last Modified 11/2/2021 3:31:47 PM Owner HE_711608310005889_5889_D_na06.alma.exlibrisgroup.com Expand More ▼
Actionable Intelligence		

🗍 Catalog			Hon	e Catalog	Favorites
lla ▼ 🔗 🖬 🖺 º		Paste to save in sired folder	Location /My Folders/	CARLI training	
Folders	Ē: ita	Type All	▼ Sort Name A-Z	Show N	lore Details
 My Folders My Dashboard Acquisition/ fur Analytics Master Electronic inversion Fulfillment reports Usage reports Shared Folders 	nding reports erclass repoi ntory orts				

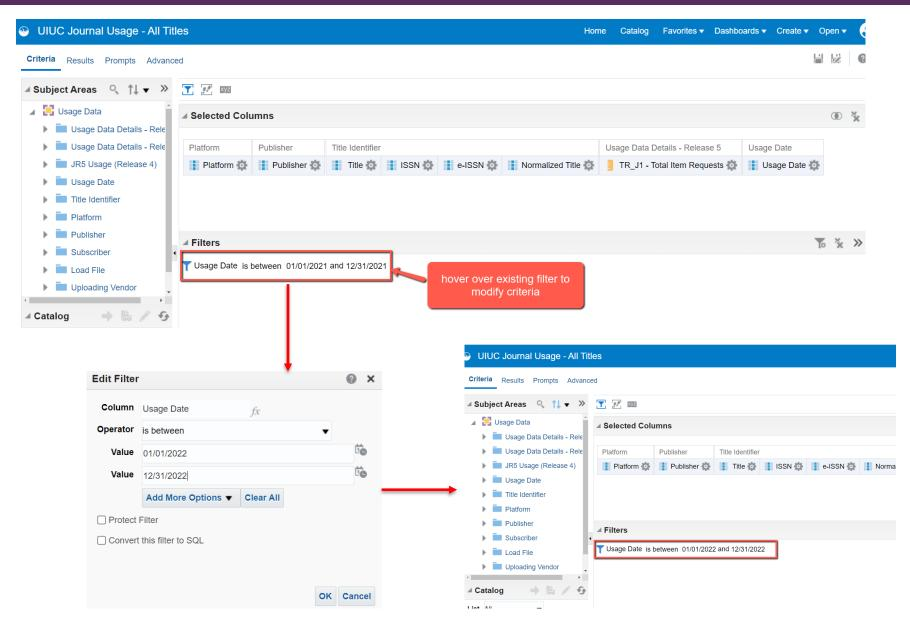
NOW YOU CAN EDIT WITHOUT AFFECTING THE SHARED VERSION



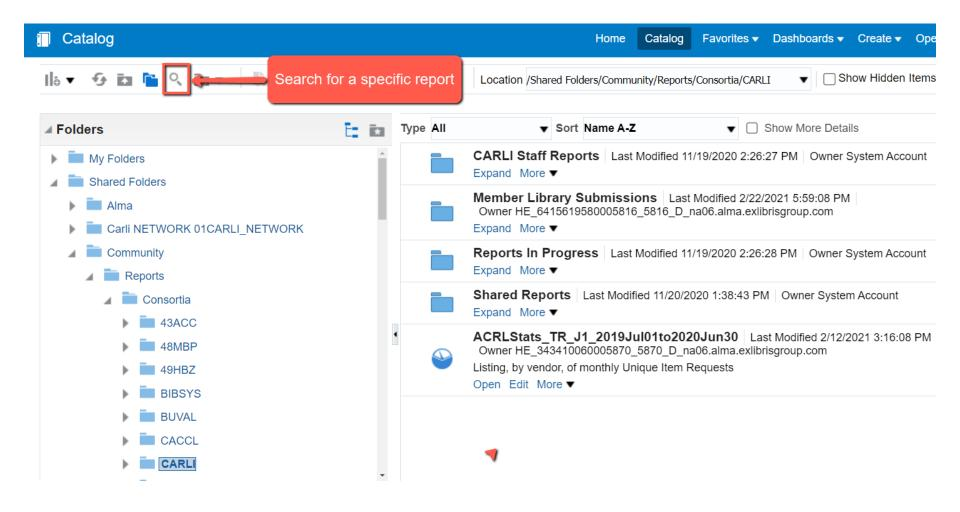
CLICK ON CRITERIA TO SEE THE PARAMETERS USED IN THE REPORT



PLAY WITH THE CRITERIA

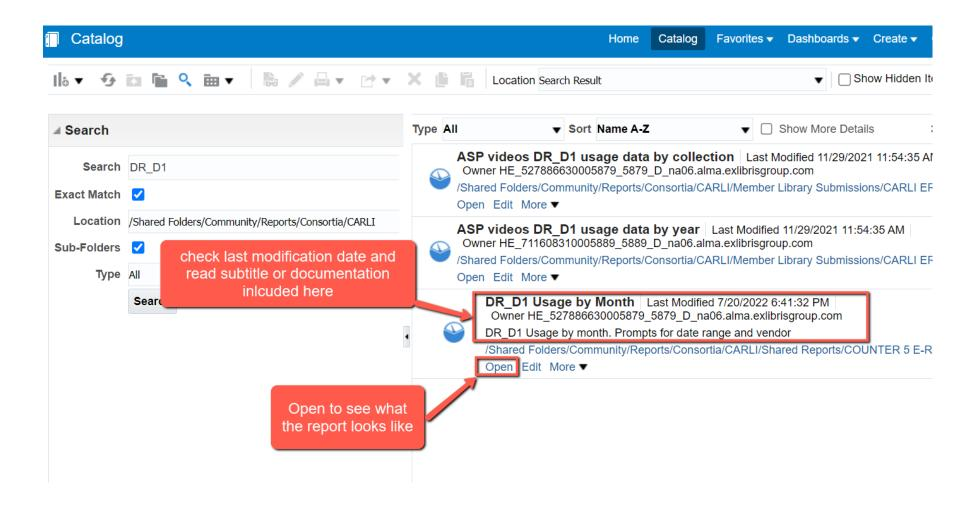


View results with modified query Save or Save as Subject: Save or Save as Subject: Save or Save as Subject: Save or Save as Subject: Save or Save as Subject: Save or Save as Subject: Save or Save as Subject: Save or Save as Subject: Save or Save as Subject: Save or Save as Subject: Save or Save as Subject: Save or Save as Usage Data	UIUC Journal Usage	- All Titles									Home	Catalog	Favorites	Dashbo	oards 🔻 🛛	Create 🔻 C	open 🔻 🌔
• Usage Data • Usage Dat	Criteria Results	Advanced	View re	sults with modified qu	ery								Save o	⁻ Save a	s		
I brage Data Usage Data Di Usage Data Di Di D	⊿ Subjec ् ≫	≞∙ ⊳∙	63 v 100 v	9 lo ▼ 20 % B	Ð 🕅		e y										
I Vagee Data Di JRS Usage Data Di J	🖌 🚺 Usage Data 🇴	Compound La	iyout														
JK5 Usage (R) Usage Date Platform Publisher Title ISN \$\$ </td <td>🕨 🔲 Usage Data D</td> <td>Pivot Table</td> <td></td> <td>[A]</td>	🕨 🔲 Usage Data D	Pivot Table															[A]
Image: biologing (inclusing (inclus	🕨 💼 Usage Data D																
PlatformPublisherHueISSNISSNInteInteIsSNInte<<InteInteInteInteInteInteInteInteInteInteInteInteInteInteInteInteInteInte<	🕨 🔳 JR5 Usage (R						_		•								
Platform i Platform i PublisherACSAmerican ChemicalAccounts of Materials0001- 48421520- 48982112261644161237462646ACSAmerican ChemicalAccounts of Materials SocietyAccounts of Materials 67282643- 67286728313211237462646ACSAmerican Chemical SocietyAccounts of Materials Society2692- 19524333132115ListAliACSAmerican Chemical SocietyACS Agricultural Technology2692- 195243333132115My Folders i Shared FoldersAcsAmerican Chemical SocietyACS Applied Bio Materials2576- 6422356015146111514511514611151461115146111514611151410115141011115141011115141011<	,	Platform	Publisher	Title	ISSN		1/1/2022	2/1/2022	3/1/2022	4/1/2022	5/1/2022	6/1/2022	7/1/2022	8/1/2022	9/1/2022	10/1/2022	11/1/20:
FladdingSociety<		ACS					21	12	26	16	44	16	12	37	46	26	4
ACSAmerican Science & Science & Sci	_			Chemical Research	4842	4898											
List AllAllSciencyScience & Technology1952166116116111611 </td <td></td> <td>ACS</td> <td>Chemical</td> <td></td> <td></td> <td></td> <td></td> <td></td> <td>0</td> <td>3</td> <td>1</td> <td></td> <td>3</td> <td>2</td> <td>1</td> <td></td> <td></td>		ACS	Chemical						0	3	1		3	2	1		
Chemical Shared FoldersMaterials6422V + II< ***		ACS	Chemical	Science &			4	3	3			2	10	1	3	2	
V Image: Chemical Society Electronic Materials 6113 Image: Chemical Society Electronic Materials 6113 ACS American ACS Applied Energy 2574- 3 4 18 23 7 10 16 8 24 4	_	ACS	Chemical				3	5	6	0	15	14	6	1	11	5	
ACS American ACS Applied Energy 2574- 3 4 18 23 7 10 16 8 24 4		ACS	Chemical	ACS Applied Electronic Materials			2	3	3	8	3	7	8	8	8	4	
Le Title	· · · · · · · · · · · · · · · · · · ·	ACS	American	ACS Applied Energy			3	4	18	23	7	10	16	8	24	4	۰,
Selection Steps		<	04														+

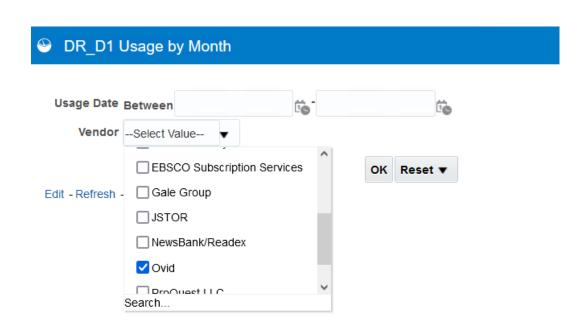


ENTER SEARCH TERM(S) AND SELECT FOLDER LOCATION

🗍 Catalog				Home	Catalog	Favorites	 Dasi
li₀ ▼ 59	🖿 🍋 🥄 📾 🔻 🐘 🖉 🖛 🗁 🖛	×ëë	Location /Share	ed Folders/Commu	unity/Reports	;/Consortia/C/	ARLI
Search		Type All	•	Sort Name A-Z	4	• (] Show
Search	DR_D1		CARLI Staff I Expand More	-	Modified 11	/19/2020 2::	26:27 PN
Exact Match		_	Member Libr	-			
Location	/Shared Folders/Community/Reports/Consortia/CARLI		Owner HE_641 Expand More	15619580005816 •	5_5816_D_I	na06.alma.e	xlibrisgro
Sub-Folders	/Shared Folders/Community/Reports/Consortia/CARLI /Shared Folders/Community/Reports/Consortia/CARLI/Met	mber Library Su	ubmissions is In P I	rogress Last	Modified 11	/19/2020 2:2	26:28 PN
Туре	/My Folders/Usage reports All		More	•			
	My Folders Shared Folders		A Repo	TTS Last Modif	fied 11/20/2	020 1:38:43	PM Ov
		•	ACRLStats	TR_J1_2019J			
		e	Listing, by vende	_			librisgiou
			Open Edit Mo	re 🔻			



WHEN YOU OPEN A REPORT YOU MAY SEE BUILT IN PROMPTS



- Values offered under these prompts all come from YOUR institution's Alma data
- Select desired values and hit OK

OR_D1 Usage by Month

Home Catalog Favorites Tashbo

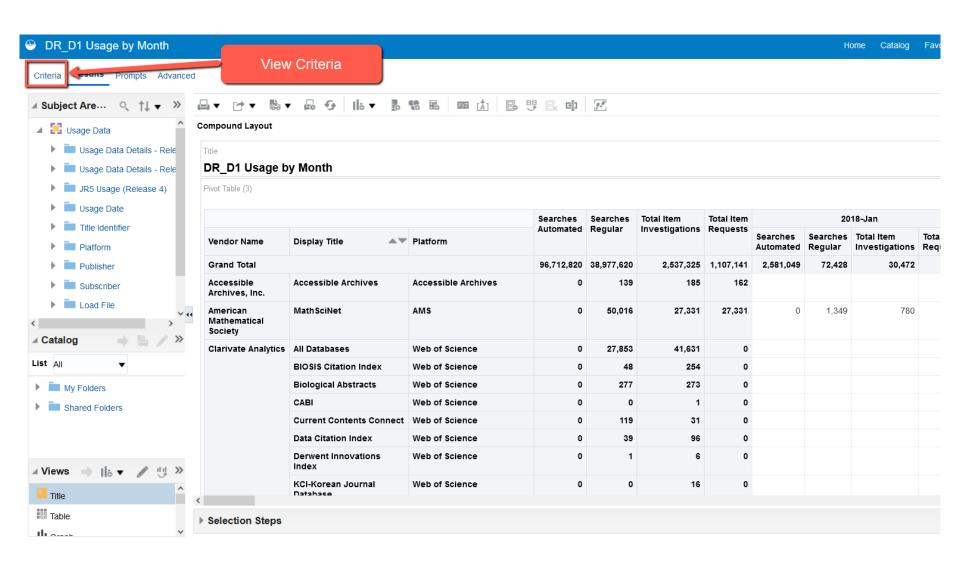
DR_D1 Usage by Month

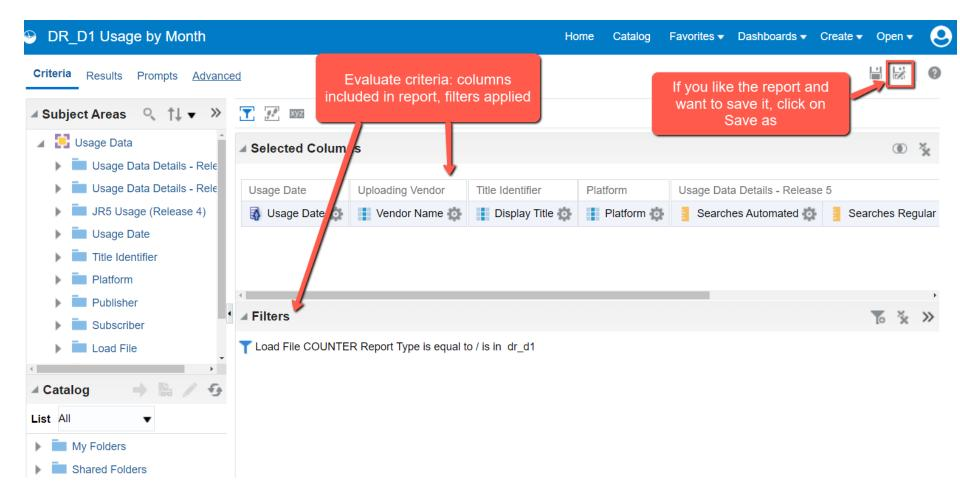
			Searches		19-Feb	2019-Mar												
Vendor Name	Display Title	Platform	Automated	Regular	Investigations	Requests	Searches Automated		Total Item Investigations		Searches Automated	Searches Regular	Total Item Investigations		Searches Automated		Total Item Investigations	Total I Reque
Grand To	otal		0	1,012	1,685	5	0	12	2	0	0	45	22	0	0	13	11	
Ovid	AGRICOLA	OvidSP	0	702	1,563	4	0	2	0	0	0	25	22	0	0	11	6	
	Biological Abstracts	OvidSP	0	34	0	0					0	3	0	0				
	ERIC	OvidSP	0	113	55	0					0	5	0	0				
	GeoRef	OvidSP	0	35	29	0	0	10	2	0	0	6	0	0	0	1	4	
		OvidSP	0	80	20	1					0	3	0	0	0	0	1	
	MEDLINE(R)	Z39.50	0	8	0	0												
_	Zoological Record	OvidSP	0	40	18	0					0	3	0	0	0	1	0	

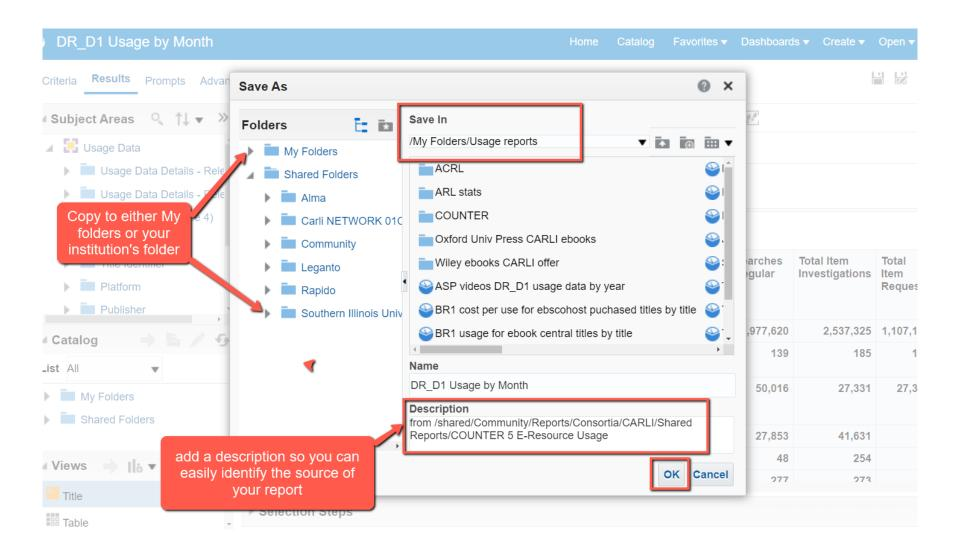
Edit - Refresh - Print - Export - Add to Briefing Book - Copy

Edit to view report Criteria

VIEW CRITERIA







DR_D1 Usage by Month			Home Ca	atalog Favorites 🔻	Dashboards 🔻	Create 🔹 Oper
Criteria Results Prompts Advance	d					
⊿ Subject Areas 🔍 †↓ 🔻 ≫	T 🖅 🗺					
 Usage Data Usage Data Details - Rele 	✓ Selected Colu	mns				G
Usage Data Details - Rele	Platform	Usage Data Details - Release	5			
) IR5 Usage (Release 4)	Platform 🔯	Searches Automated 🔯	🚪 Searches Regular 🔯	Total Item Inves	stigations 🔯 🚦	Total Item Reque
Usage Date					†↓ s	ort I
Title Identifier					fx E	dit formula
Platform	S.					
Publisher	▲ Filters				XYZ C	olumn Properties
Subscriber	# Fillers				The Fi	lter
Load File	T Load File COUN	TER Report Type is equal to / is	in dr_d1		× D	
🔺 Catalog 🔹 🔶 🐘 🦯 🚱					Sa Sa	ave Column As

iteria Results Prompts Advance	d											
Subject Areas 🔍 🏦 🗸 »		• • • • •	6 04	II₀ ▼	÷ 🕻	ter	Å] ₽					
🔁 Usage Data 🌔	Compound	l Layout										
Usage Data Details - Rele	Title											
Usage Data Details - Rele	DR_D1	Usage by	Month									
JR5 Usage (Release 4)		d to include		regular s	earch co	unts only	for Ovid	database	es only			
Usage Date	Pivot Table	(3)										
Title Identifier												
Platform				Searches	2019-Jan	2019-Feb	2019-Mar	2019-Apr	2019-	2019-Jun	2019-Jul	2019
Publisher				Regular	May	• •		-
	Vendor Name	Display Title	Platform		Searches Regular	Searcnes Regular	Searches Regular	Searches Regular	Searches Regular	Searches Regular	Searches Regular	Sear Regu
atalog 🔹 🔶 🐘 🖍 😏	Grand T	otal		1,012	12	45	13	39	5	8	2	
	Ovid	AGRICOLA	OvidSP	702	2	25	11	4	3	7		
: All 🔻		Biological	OvidSP	34		3		4				
My Folders		Abstracts										
			OvidSP	113		5		4			1	
My Folders Shared Folders		Abstracts	OvidSP OvidSP	113 35	10	5	1	4	2	1	1	
My Folders		Abstracts ERIC			10		1		2	1		

EXPORTING RESULTS TO OTHER APPLICATIONS OR FOR SHARING

DR_D1 Usage by Month from Oriteria Results Prompts Advance			matted or raw us file formats
 Subject Areas Usage Data Usage Data Details - Rele Usage Data Details - Rele JR5 Usage (Release 4) Usage Data 	Comport Formatte Title Data DR_D1 Usage Pivot Table (3)		
 Platform Publisher 	Vendor Name	Display Title	Platform
Subscriber	Grand Total		
∡ Catalog → B / G	Accessible Archives, Inc.	Accessible Archives	Accessible Archives
List All	American Mathematical Society	MathSciNet	AMS
	Clarivate	All Databases	Web of Science

SHARE REPORTS AS WIDGETS

- Report must be copied from My Folders to Institutional Folder
- Analytics Administrator must add report to Analytics Objects before it can be used as a widget or can be scheduled for email delivery

Print monos fund report FY23 Portfolios changed to not available during the past 7 days Print monos fund report FY23 Portfolios changed to not available during the past 7 days Portfolios change the past 7 days Portfolios changed to not available during the past 7 days Portfolios changed to not available during the past 7 days Portfolios changed to not available during the past 7 days Portfolios cha	0.		0.00				page			Analy								
Funds Overview for Fiscal Period 23 Print Only Active Allocated Funds Time (1): 2:155/2023 4:00.33 PM Fiscal Period: ACTIVE - PY 2023 * Find * Allocation for examinance Figening Fiscal Period: ACTIVE - PY 2023 * Find * Allocation for examinance Figening Fiscal Period: ACTIVE - PY 2023 * Find * Allocation for examinance Figening Fiscal Period: ACTIVE - PY 2023 * Find * Allocation for examinance Figening Fiscal Period: ACTIVE - PY 2023 * Find * Allocation for examinance Figening Fiscal Period: ACTIVE - PY 2023 * Figening Allocation for examinance Figening Fiscal Period: ACTIVE - PY 2023 * Figening Allocation for examinance Figening Fiscal Period: ACTIVE - PY 2023 * Figening Fiscal Period: ACTIVE - PY 2023 * Figening Fiscal Period: ACTIVE - PY 2023 * Fiscal Period: ACTIVE - PY 2023 * Fiscal Period: ACTIVE - PY 2023 * Fiscal Period: ACTIVE - PY 2023 * Fiscal Period: ACTIVE - PY 2023 * Fiscal Period: ACTIVE - PY 2023 * Fiscal Period: ACTIVE - PY 2023 * Fiscal Period: Fiscal Period Priod: Fiscal Period: Fiscal Period: Fiscal Period:								Pasouro	1001	men .		BR1 ebscohost	ebooks					
Press Period: P	Funds	Overv Allocat	iew for F ed Funds	122		Print Only	,		ŝ	• No Sewetts	BR1 cost per use for EBSCOhost purchased titles Total 'TR_B1 - Unique Title Requests' divided by one time						cost	cost
Fund Name Allocation Encumbrance Expended Balance E	Fisca	Incal Period: ACTIVE - FY-2023 ¥			S. Gumalaian		analysis filters and selection steps, and by again. The filters or selection steps currently being applied are shown below.		Title	ISEN		Cost		Cost Per Use	PC 00			
Alled Hoath & BA.000.00 BD.00 B234.32 B3.700.08 B4.14% Anthroppidgy (anti) BT.633.00 B7.06.31 B040.80 SB0.86 4.96% TR_J1 usage per journal Image set journal Image se	Name						Balance	Expended and Encumbered		"Patieto Nobilication Date" - Thethele Modification Date" - Times/TaminuD0(sca_15)_DatrI CURRENT_DATE)		essays on the art of	9780826364395 9780826364388		24.95			2/9
TR_J1 usage per journal Open in a new window	Alled	a chiao			\$0.00	1.1.1.1.1.1.1				Ratnath		dialoguing with texts from psychology Is	1000006790. 9781000006793 1003331408		85.95			
Open in a new window	(80001)											onema and Mersbure		-	_	_	_	in a
Open in a new window	TR 11	115.200	ner iour	nal						Discourse Saarch								
TR_AIL Search anything		0.0181	A COLORED AND	ina.														
Title ISSN 15SN Publisher Platform 1112	Title		ISSN	-	Publisher	Plat	lorm			search anything								
							Manual of 5 essible Archi									-	leMe	

- Ex Libris' video on how to share using the new interface: <u>https://www.youtube.com/watch?v=sfKZ2Idd-zA</u>
- Scheduling and Subscribing to Alma Analytics Reports
 <u>https://knowledge.exlibrisgroup.com/Alma/Product_Documentation/010Alma_O</u>
 <u>nline_Help_(English)/080Analytics/040Scheduling</u>
- Alma Analytics Subject Areas to find Analytics Field Descriptions
 <u>https://knowledge.exlibrisgroup.com/Alma/Product_Documentation/010Alma_O</u>

 <u>nline_Help_(English)/080Analytics/Alma_Analytics_Subject_Areas</u>

Questions?

Contact Andrea at aimre@siu.edu





CREATING ORIGINAL COUNTER REPORTS IN ALMA ANALYTICS Lisa Wallis

Which ACRL Questions Will This Answer?

• 60B. Total Digital/Electronic Circulation or Usage

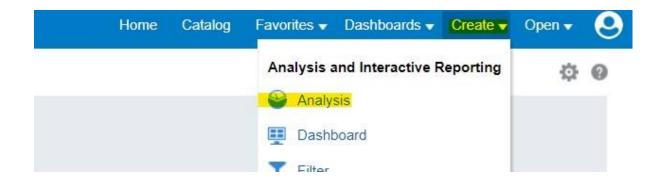
Most vendors will provide usage statistics in COUNTER reports. As of January 2019, Release 5 became the current Code of Practice (see Project COUNTER Release 5 Code of Practice [https://www.projectcounter.org/wp-content/uploads/2019/11/Release_5_for_Providers_20191030.pdf]). Relevant COUNTER Release 5 reports for e-books are: TR_B1: Book Requests (Excluding OA_Gold). As to the COUNTER 5 metric type for e-books, report "unique title requests." For e-media, use IR_M1: Multimedia Item Requests, report metric type for "total_item_requests" is the most relevant.

• 63. E-serials Usage (COUNTER 5, COUNTER 4, or other if needed)

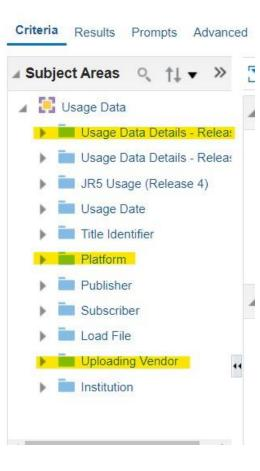
Libraries may need to ask vendors for e-serial usage reports. Reports may not be delivered automatically or in easily understood formats by the vendor to the library. Most vendors will provide usage statistics in COUNTER Release 5 reports. Start with TR_J1 (COUNTER 5) and add OA if discoverable/available. Also, please add a note if the OA counts were manually added. For the metric type, report "unique item requests." If COUNTER Release 5 reports are unavailable, the most relevant COUNTER Release 4 report is JR1 ("Number of Successful Full-Text Article Requests by Month and Journal").

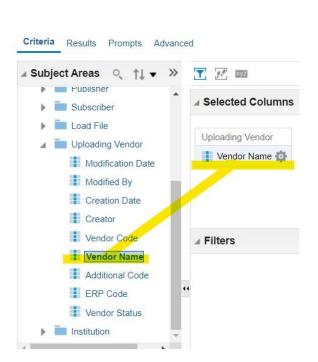
Step-by-Step Instructions - 60B

- 1. Login to Alma and click Analytics -> Design Analytics
- 2. Create -> Analysis
- 3. Search for 'usage' and select Usage Data
- 4. Add, at a minimum, the following variables
 - 1. Uploading Vendor -> Vendor Name
 - 2. Platform -> Platform (optional: Normalized Platform)
 - 3. Usage Data Details Release 5 -> TR_B1 Unique Title Requests and IR_M1 Total Item Requests
- 5. Click Results
- Right-click on TR_B1 column and select Show Row level Grand Total -> After Values
- 7. Click Prompts
 - 1. Click the green + sign -> Column Prompt -> More Columns...
 - 2. Choose Usage Date -> Usage Data Fiscal Year (then OK twice)
- 8. Save the Report
- 9. Return to Catalog and reopen the report

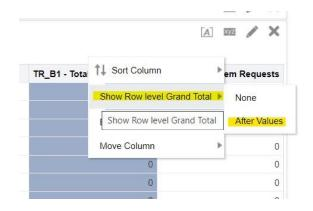


×
×
QL to



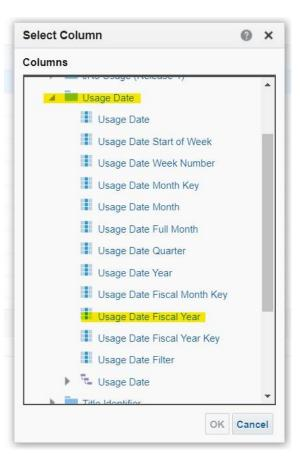






118,919	31,984
0	0
0	U

	Ga	♣ 吕 🛛 🖁 🗡	>
Prompt Fc	Vendor Name	Column Prompt	
	Platform	Variable Prompt	
	TR_B1 - Total Item Requests	Image Prompt	
	IR_M1 - Total Item Requests	Currency Prompt	
	More Columns		
		1	



TR_B1and IR_M1_withFYprompt

Usage Date Fiscal Year	Select Value	•
	🗌 FY-2018	
Edit Defrech Conu	🗌 FY-2019	2
Edit - Refresh - Copy	🗌 FY-2020	
	🗌 FY-2021	
	FY-2022	_
	🗌 FY-2023	~
	Search	

TR_B1and IR_M1_withFYprompt

Vendor Name	Platform	TR_B1 - Total Item Requests	IR_M1 - Total Item Requests
ABC-CLIO Electronic Resources	ABC-CLIO	26	C
Allen Press Electronic Resources	Allen Press	0	C
American Chemical Society Publications Electronic Resources	ACS	55	C
American Institute of Physics Electronic Resources	aip	0	C
American Mathematical Society Electronic Resources	AMS	0	C
	ams.org	0	C
American Physical Society Electronic Resources	APS	0	C
American Physiological Society Electronic Resources	The American Physiological Society	0	C
American Speech-Language-Hearing Association Electronic Resources	asha	0	C
Annual Reviews Electronic Resources	Annual Reviews	0	C
Association for Computing Machinery Electronic Resources	acm	0	C
BioOne Electronic Resources	BioOne	0	C
Cambridge University Press Electronic Resources	Cambridge Core	4	C

Step-by-Step Instructions - 63

- 1. Login to Alma and click Analytics -> Design Analytics
- 2. Create -> Analysis
- 3. Search for 'usage' and select Usage Data
- 4. Add, at a minimum, the following variables
 - 1. Uploading Vendor -> Vendor Name
 - 2. Platform -> Platform (optional: Normalized Platform)
 - 3. Usage Data Details Release 5 -> TR_J1 Unique Item Requests
- 5. Click Results
- Right-click on TR_J1 column and select Show Row level Grand Total -> After Values
- 7. Click Prompts
 - 1. Click the green + sign -> Column Prompt -> More Columns...
 - 2. Choose Usage Date -> Usage Data Fiscal Year (then OK twice)
- 8. Save the Report
- 9. Return to Catalog and reopen the report

Considerations

- Does the data make sense?
 - Do vendors show 0 usage? Might be ok!
 - Does that vendor have a product with that type of item (e.g. ebook or journal or media)?
 - Is SUSHI working successfully?
- How to set up date filter
 - ACRL -> FY but other options available, such as "between MM/DD/YYYY and MM/DD/YYYY"
- Adding titles for output
 - On the screen you see what you just ran, but if you print it???

Questions?

Contact Lisa at I-wallis@neiu.edu






 WORKING WITH NON-COUNTER REPORTS IN ALMA

Megan Ruenz

Overview of Process

- Vendor reports
- "COUNTER-ize"
- Manually Upload Report to Alma
- View in Analytics









Working with non-COUNTER Vendor usage reports



Usage Statistics

Dictionary of Old English Online Publications

non-COUNTER "Search Totals" most resemble COUNTER DR_D1 report

<u>Main Page</u>

Site: Wheaton College (IL) Resource(s): Dictionary of Old English Online (doe) From Jul 1 2021 to Jun 30 2022

	SUMMARY OF ALL SELECTED COLLECTIONS														
	browse	search view							search view						
bibl	fascicle	Total browse	bool	lot	simple	Total search	anno	doc	entry	st	Total view	Grand total			
0	0	0	404	2275	82207	84886	45	4486	83538	2184	90253	175139			

					Dictiona	ry of Old Eng	lish Online (doe)										
			brows	е			search		view								
		bibl fascicle browse total			bool	lot	simple	search total	anno	doc	entry	st	view total	Total			
Total across all institutions	Expand	0	0	0	404	2275	82207	84886	45	4486	83538	2184	90253	175139			
Wheaton College (IL), Wheaton, Illinois, United States	Collapse	0	0	0	0	0	22	22	0	0	9	0	9	31			
	July, 2021	0	0	0	0	0	0	0	0	0	0	0	0	0			
	August, 2021	0	0	0	0	0	1	1	0	0	1	0	1	2			
S	eptember, 2021	0	0	0	0	0	0	0	0	0	0	0	0	0			
	October, 2021	0	0	0	0	0	2	2	0	0	1	0	1	3			
М	November, 2021	0	0	0	0	0	0	0	0	0	0	0	0	0			
C	December, 2021	0	0	0	0	0	1	1	0	0	0	0	0	1			
	January, 2022	0	0	0	0	0	0	0	0	0	0	0	0	0			
	February, 2022	0	0	0	0	0	2	2	0	0	3	0	3	5			
	March, 2022	0	0	0	0	0	5	5	0	0	1	0	1	6			
	April, 2022	0	0	0	0	0	0	0	0	0	0	0	0	0			
	May, 2022		0	0	0	0	11	11	0	0	3	0	3	14			
	June, 2022	0	0	0	0	0	0	0	0	0	0	0	0	0			

Non-COUNTER Spreadsheets

• Enter usage data into a COUNTER formatted spreadsheet

	А	В	С	D	E	F	G	н	1	J	К	L	М	Ν	0	Р	Q	R	S
1	Report_Name	Database Search and Item Usag	ge																
2	Report_ID	DR_D1																	
3	Release	5																	
4	Institution_Name	Wheaton College																	
5	Institution_ID	WC102521																	
6	Metric_Types	Searches_Automated; Sea	arches_Feder	ated; Searches_Regular;	Total_Item_Ir	vestigations; Total_Ite	m_Requests												
7	Report_Filters	Access_Method=Regular																	
8	Report_Attributes																		
9	Exceptions																		
10	Reporting_Period	Begin_Date=2021-07-01;	End_Date=2	022-06-30															
11	Created	2023-01-20																	
12	Created_By	University of Toronto																	
13																			
14	Database	Publisher	Publisher_ID	Platform	Proprietary_ID	Metric_Type	Reporting_Period_Total	Jul-2021	Aug-2021	Sep-2021	Oct-2021	Nov-2021	Dec-2021	Jan-2022	Feb-2022	Mar-2022	Apr-2022	Mav-2022	Jun-2022
15	Dictionary of Old English	University of Toronto		University of Toronto		Searches_Automated	0	0	0	0	0	0	0	0	0	0	0	C	0
16	Dictionary of Old English	University of Toronto		University of Toronto		Searches_Federated	0	0	0	0	0	0	0	0	0	0	0	C	0
17	Dictionary of Old English	University of Toronto		University of Toronto		Searches_Regular	22	0	1	0	2	0	1	0	2	5	0	11	0
18	Dictionary of Old English	University of Toronto		University of Toronto		Total_Item_Investigations	22	0	1	0	2	0	1	0	2	5	0	11	0
19	Dictionary of Old English	University of Toronto		University of Toronto		Total_Item_Requests	22	0	1	0	2	0	1	0	2	5	0	11	0
20																			
21																			
22																			
23																			
24																			

• Customize for your institution and retrieval information:

Institution_Name, Institution_ID, Reporting_Period, Created, Created_By, Date Range

Manually Upload to Alma

Vendor Record > Usage Data Tab > Upload File

uswell IBRARY	V	′endors ▼ All ▼						Q,			}	• •	1	2 🔮	? •?) 🗩	5	4
≕ ★ Alma	< Ven	ndor Details											Cancel	Save	LIN	NVERSITY		NTO
un Market	Summa	ary Contact Information	Contact People	EDI Information	Usage Data	System Integ	ration Invoices	PO Line	es (Communications Attachm	ents	Notes	Analy	tics			RESS	
Acquisitions	SUSH	HI Accounts												~	Vend	lor code TO		
Resources											🔁 Ade	SUSHI	Account r		Whe	tution aton Colleg aton, IL	e (WHE) –	
Discovery	•	Subscriber : All 👻 Report T	ype : All 👻 Counter	Release : All 👻											wnea		ŷ	
Fulfillment					Ν	lo records were	found.											
P Admin	Uplo	aded Files																
Analytics		of 4 Load File ID -		Q							Upload F	ile 🔻	G 0					
Analytics	Ŧ	Status : All Files 🔹 Subscri	ber : All 👻 Upload I	Date : All Uploaded	 Report Type 	e: All 👻 SUS	HI Account : All 👻	Clear all		Select a file		×						
		‡ File Name	🔹 🔻 Upload Date	↓ Uploading ♥ User	Subscriber	Status	Status Description	Report Type	Data Start Date	L	×							
	1	DOE_FY22_Jul_Jun_R5.xlsx	21 Jan 2023 21:16:10	02972	WC	Fully processed		dr_d1:	Jul 2021	X								
	2	DOE_FY19_Jun_May_R5.xlsx	- 27 Oct 2021 16:01:20	02972	WC	Fully processed	-	dr_d1:	Jun 2018	DOE_FY23_Jul_Dec_R5.xlsx (10.17 KB)								
	3	DOE_FY20_Jun_May_R5.xlsx	27 Oct 2021 15:10:07	02972	WC	Fully processed	-	dr_d1:	Jun 2019									
	4	DOE_FY21_Jun_May_R5.xlsx	- 26 Oct 2021 20:24:29	02972	WC	Fully processed	-	dr_d1:	Jun 2020	DOE_FY23_Jul_Dec_R Subscriber						ExI	.ibris.	
\$										WC	•					Ex Libris, Part		2023
Configuration															>>			

TOPIC 3: NON-COUNTER STATISTICS AND ALMA

View Results in Alma Analytics

	A	В	С	D	E	F	G	Н	I	J	K	L	Μ	Ν	0
1 2 3 4 5	WHEATON COLLEGE For Christ & His Kingdom	Electronic Usage by Month and COUNTER R4 and R5	,												
7				FY-2022											
8				July	August	September	October	November	December	January	February	March	April	May	June
9	Vendor Name	Platform	Display Title	DR_D1 - Searches Regular											
10	UNIVERSITY OF TORONTO PRESS	University of Toronto	Dictionary of Old English		:	1		2		1		2 !	5	1	1
1:															

12 Database Usage by Month and Platform - Counters 4 and 5

13

List of resources, links for further learning...

- <u>COUNTER report templates</u>
- Ex Libris Documentation on <u>Manually Uploading and Deleting COUNTER Data</u>

Questions?

Contact Megan at megan.ruenz@wheaton.edu



Questions?

Contact CARLI at support@carli.lllinois.edu

